

INSTALLATION MANUAL

CLUTCH COVER KIT

BLACK: 307-1452050 / SILVER: 307-1452060



- Thank you for purchasing Kitaco product. Read and understand the instruction before installing.
- There are special tools required to install this kit.
- Use this instruction for setting manual afterwards.

%Keep this instruction since it is not included in repair parts.

ATTENTIONS (MUST READ)

- We are not responsible for damages and accidents caused by assembling mistake and improper setting.
- Follow the instructions and install correctly. Do not modify the way which is not listed, or it will cause damage and trouble.
- · Ask a mechanic or a specialist at a specialty shop for assembling and setting if you do not understand the role of the
- surrounding parts.
 Bolts and nuts may get loosen by engine vibration. Make sure to check that each part of bolts and nuts are not loose before running.
- Refer to the HONDA service manual for each vehicle when installing.
- · If you have any doubt or do not understand how to assemble, stop driving and ask your shop who installed this product.



This sheet is for the person who has basic knowledge for maintenance. Do not operate if you do not have skill and knowledge.



FLAMMABLES

TOXIC

Flammable high gasoline is used during operation. The use of products causing fire or smoke is

HIGH VOLTAGE Wear insulated gloves when checking the sparking outside the cylinder.



Toxic, highly-volatile gasoline is used during operating. Make sure to ventilate the room and do not operate for hours in a hermetically closed room.



EXTREMELY HOT

Do not touch the engine parts (cylinder,crankcase, muffler,engine oil,etc...) right after engine operation. Make sure to start the installation after the engine parts are completely cool.

CLUTCH COVER INSTALLATION MANUAL

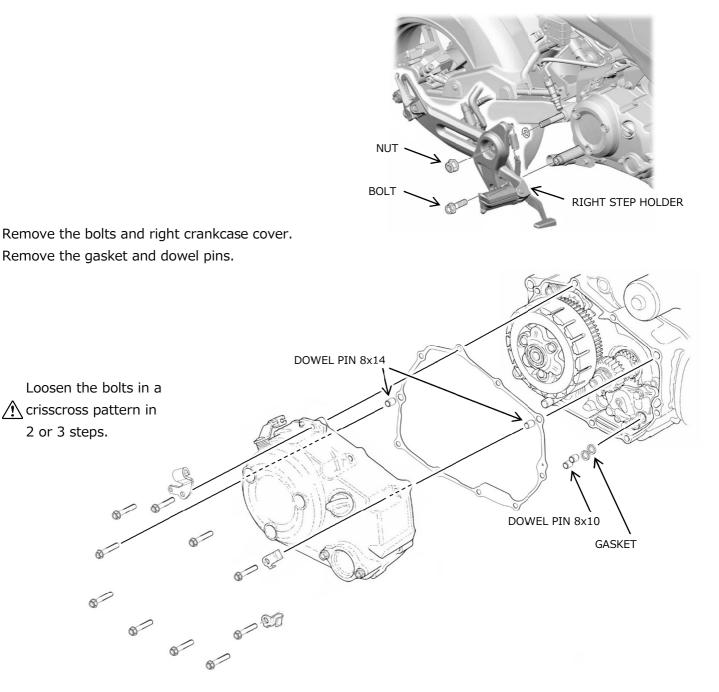
INSTALLATION PROGRESS

- Refer to service manual for disassembly and assembly if not described here.
- Clean all disassembled parts with cleaning solvent before inspection, use compressed air to dry the parts.
- Be sure to check the torque when installing.

REMOVAL

- Remove the following:
 - Right step holder
 - Clutch cable

Remove the swingarm pivot nut, right step holder mounting bolt and right step holder.



REMOVAL

Remove the lifter rod, clutch lifter arm and return spring.

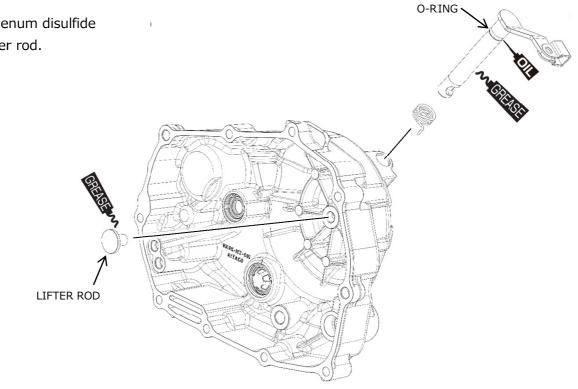
Remove the bolts and right crankcase cover.

Remove the oil filler cap and O-ring. O-RING OIL FILLER CAP O-RING CLUTCH LIFTER ARM **RETURN SPRING** LIFTER ROD

INSTALLATION

Apply engine oil to O-ring. Install the return spring and clutch lifter arm. Apply molybdenum disulfide oil to the clutch lifter arm and install it to the clutch cover.

Apply molybdenum disulfide Install the lifter rod.



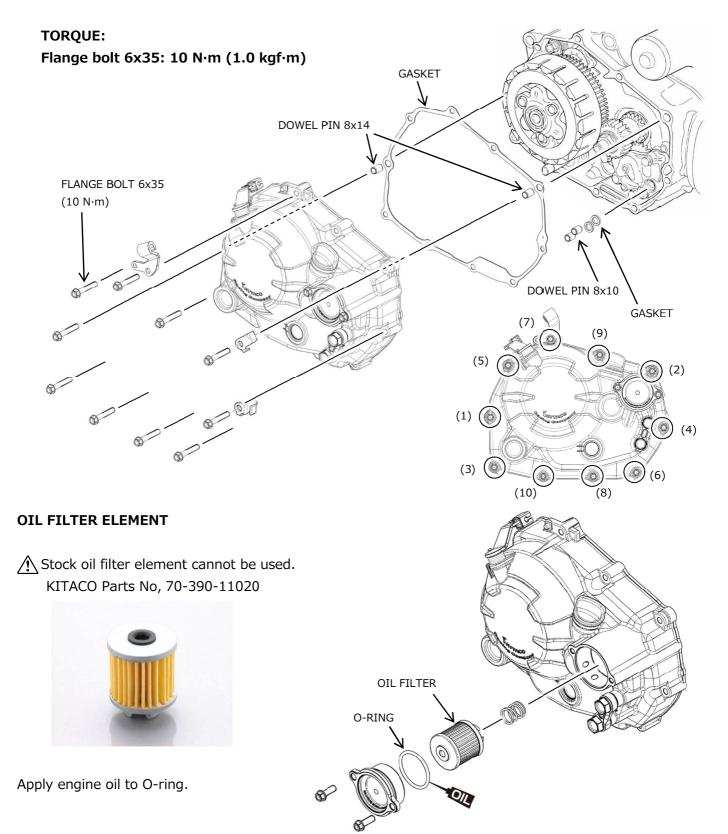
INSTALLATION

Clean off any gasket material from the right crankcase and cover mating surfaces.

 \bigwedge Be careful not to damage the mating surfaces.

Install the dowel pins and new gasket.

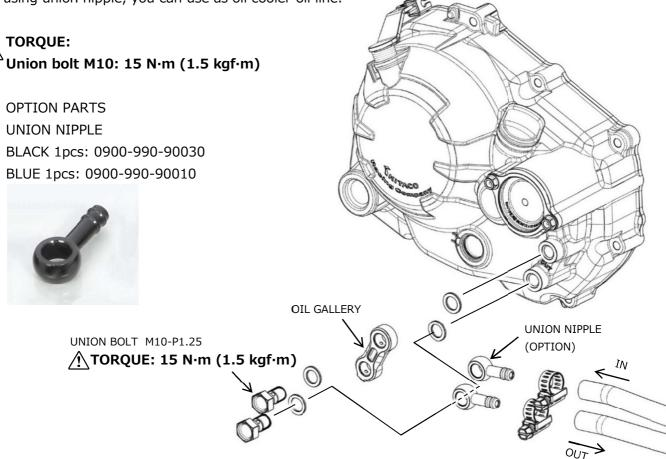
Install the clutch cover, and tighten the bolts in a crisscross pattern in 2 - 3 steps.



OIL LINE

/Ì

By using union nipple, you can use as oil cooler oil line.



Kitaco assumes no responsibility for accuracy, completeness or sufficiency of the information contained in this document.



3-8-13, NAGATA, HIGASHI-OSAKA, OSAKA, 577-0015, JAPAN Website http://www.kitaco.co.jp/



230213 M-T



CLUTCH COVER KIT

PARTS CATALOGUE

BLACK : 307-1452050 / SILVER : 307-1452060



- This parts catalogue has been created as of January 19, 2023.
- Always specify the part number when ordering a part.

CLUTCH COVER					
Ref. No.	Part No.	Description	QTY		
No.	Part No. 060-0550018	-		BUTTON HEAD CAP BOLT 6X18	
		ホ゛タンキャッフ゜ホ゛ルト 6X18 ・・・・・・・・・・・・・・・・・・・・・・・・・・・・・・・・・・・・	2	BUTTON HEAD CAP BOLT 6X18 OIL FILTER COVER (BLACK)	
No. 1	060-0550018	ホ゛タンキャッフ゜ホ゛ルト 6X18 ・・・・・・・・・・・・・・・・・・・・・・・・・・・・・・・・・・・・	2 (1)	OIL FILTER COVER (BLACK)	
No. 1	060-0550018 307-1301002BK	ホ゛タンキャッフ゜ホ゛ルト 6X18 ・・・・・・・・・・・・・・・・・・・・・・・・・・・・・・・・・・・・	2	OIL FILTER COVER (BLACK) OIL FILTER COVER (SILVER)	
No. 1 2	060-0550018 307-1301002BK 307-1301002SL	ホ゛タンキャッフ゜ホ゛ルト 6X18 ・・・・・・・・・・・・・・・・・・・・・・・・・・・・・・・・・・・・	2 (1) (1)	OIL FILTER COVER (BLACK) OIL FILTER COVER (SILVER) OIL SEAL 12X20X6	
No. 1 2	060-0550018 307-1301002BK 307-1301002SL 307-1301003	ホ゛タンキャップ゜ホ゛ルト 6X18 ・・・・・・・・・・・・・・・・・・・・・・・・・・・・・・・・・・・・	2 (1) (1) 1	OIL FILTER COVER (BLACK) OIL FILTER COVER (SILVER)	
No. 1 2	060-0550018 307-1301002BK 307-1301002SL 307-1301003 307-1301004	ホ ダンキャップ ホ ルト 6X18 オイルフィルターカハ – (ブ ラック) オイルフィルターカハ – (シルハ –) オイルシール オイルレヘ ・ ルファインダ – インターナルサークリップ 22MM インターナルサークリップ 28MM	2 (1) (1) 1 1	OIL FILTER COVER (BLACK) OIL FILTER COVER (SILVER) OIL SEAL 12X20X6 OIL LEVEL FINDER	
No. 1 2	060-0550018 307-1301002BK 307-1301002SL 307-1301003 307-1301004 307-1301005	ホ [*] タンキャップ [°] ホ [*] ルト 6X18 オイルフィルターカハ [*] - (フ [*] ラック) オイルフィルターカハ [*] - (シルハ [*] -) オイルシール オイルレヘ [*] ルファインタ [*] インターナルサークリップ [°] 22MM インターナルサークリップ [°] 28MM オイルフィルターエレメント	2 (1) (1) 1 1 1	OIL FILTER COVER (BLACK) OIL FILTER COVER (SILVER) OIL SEAL 12X20X6 OIL LEVEL FINDER INTERNAL CIRCLIP 22MM	
No. 1 2	060-0550018 307-1301002BK 307-1301002SL 307-1301003 307-1301004 307-1301005 307-1301006	ホ ダンキャップ ホ ルト 6X18 オイルフィルターカハ – (ブ ラック) オイルフィルターカハ – (シルハ –) オイルシール オイルレヘ ・ ルファインダ – インターナルサークリップ 22MM インターナルサークリップ 28MM	2 (1) (1) 1 1 1 1	OIL FILTER COVER (BLACK) OIL FILTER COVER (SILVER) OIL SEAL 12X20X6 OIL LEVEL FINDER INTERNAL CIRCLIP 22MM INTERNAL CIRCLIP 28MM	
No. 1 2	060-0550018 307-1301002BK 307-1301002SL 307-1301003 307-1301004 307-1301005 307-1301006 70-390-11020	ホ [*] タンキャップ [°] ホ [*] ルト 6X18 オイルフィルターカハ [*] - (フ [*] ラック) オイルフィルターカハ [*] - (シルハ [*] -) オイルシール オイルレヘ [*] ルファインタ [*] インターナルサークリップ [°] 22MM インターナルサークリップ [°] 28MM オイルフィルターエレメント	2 (1) (1) 1 1 1 1	OIL FILTER COVER (BLACK) OIL FILTER COVER (SILVER) OIL SEAL 12X20X6 OIL LEVEL FINDER INTERNAL CIRCLIP 22MM INTERNAL CIRCLIP 28MM OIL FILTER ELEMENT	
No. 1 2	060-0550018 307-1301002BK 307-1301002SL 307-1301003 307-1301004 307-1301005 307-1301006 70-390-11020 390-1083703	ホ * タンキャップ * ホ ルト 6X18 オイルフィルターカハ * - (ブ* ラック) オイルフィルターカハ * - (シルハ * -) オイルシール オイルシール オイルレヘ * ルファインタ * - インターナルサークリップ 22MM インターナルサークリップ 28MM オイルフィルターエレメント オイルフィルタースプ * リング *	2 (1) (1) 1 1 1 1 1 1	OIL FILTER COVER (BLACK) OIL FILTER COVER (SILVER) OIL SEAL 12X20X6 OIL LEVEL FINDER INTERNAL CIRCLIP 22MM INTERNAL CIRCLIP 28MM OIL FILTER ELEMENT OIL FILTER SPRING	
No. 1 2 3 4 5 6 7 8 9 10	060-0550018 307-1301002BK 307-1301002SL 307-1301003 307-1301004 307-1301005 307-1301006 70-390-11020 390-1083703 390-1083705 771-0500999		2 (1) (1) 1 1 1 1 1 1 4	OIL FILTER COVER (BLACK) OIL FILTER COVER (SILVER) OIL SEAL 12X20X6 OIL LEVEL FINDER INTERNAL CIRCLIP 22MM INTERNAL CIRCLIP 28MM OIL FILTER ELEMENT OIL FILTER SPRING O-RING SEALING WASHER 10MM	
No. 1 2 3 4 5 6 7 8 9 10 11	060-0550018 307-1301002BK 307-1301002SL 307-1301003 307-1301004 307-1301005 307-1301006 70-390-11020 390-1083703 390-1083705 771-0500999 771-0900900	$\pi^* $ $ $ $ $ $ $ $ $ $ $ $ $ $ $ $ $ $ $$	2 (1) (1) 1 1 1 1 1 1 4	OIL FILTER COVER (BLACK) OIL FILTER COVER (SILVER) OIL SEAL 12X20X6 OIL LEVEL FINDER INTERNAL CIRCLIP 22MM INTERNAL CIRCLIP 28MM OIL FILTER ELEMENT OIL FILTER SPRING O-RING SEALING WASHER 10MM UNION BOLT M10 (RED)	
No. 1 2 3 4 5 6 7 8 9 10	060-0550018 307-1301002BK 307-1301002SL 307-1301003 307-1301004 307-1301005 307-1301006 70-390-11020 390-1083703 390-1083705 771-0500999		2 (1) (1) 1 1 1 1 1 1 4	OIL FILTER COVER (BLACK) OIL FILTER COVER (SILVER) OIL SEAL 12X20X6 OIL LEVEL FINDER INTERNAL CIRCLIP 22MM INTERNAL CIRCLIP 28MM OIL FILTER ELEMENT OIL FILTER SPRING O-RING SEALING WASHER 10MM	

